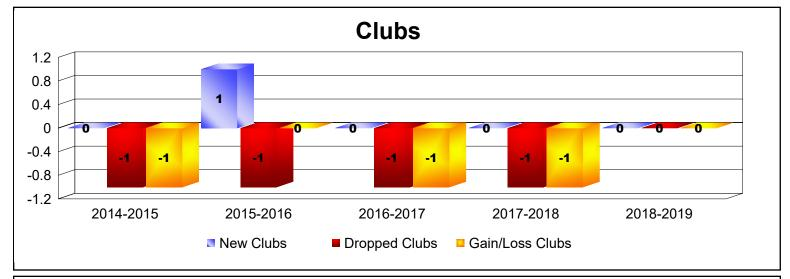
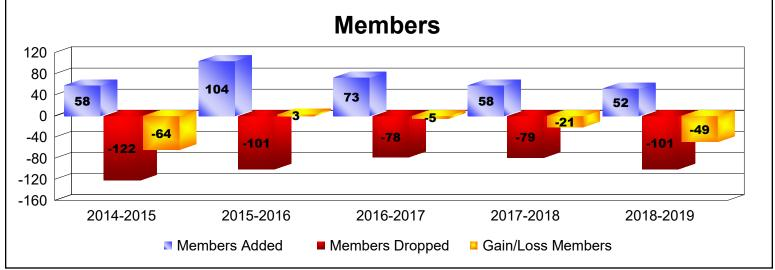
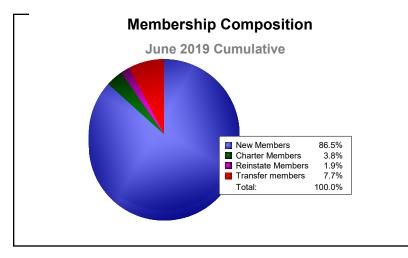
District 38 L

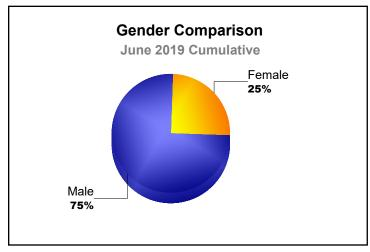
As of June 2019 Cumulative

| Year | New Clubs | Dropped Clubs | Gain/ Loss Clubs | New Members | Charter Members | Reinstate Members | Transfer Members | Total Member Added | Total Members Dropped | Gain/ Loss Members |
|-----------|--------------|------------------|------------------------|----------------|--------------------|----------------------|---------------------|--------------------------|-----------------------------|--------------------------|
| 2014-2015 | 0 | -1 | -1 | 53 | 0 | 1 | 4 | 58 | -122 | -64 |
| 2015-2016 | 1 | -1 | 0 | 71 | 24 | 3 | 6 | 104 | -101 | 3 |
| 2016-2017 | 0 | -1 | -1 | 71 | 0 | 2 | 0 | 73 | -78 | -5 |
| 2017-2018 | 0 | -1 | -1 | 56 | 0 | 2 | 0 | 58 | -79 | -21 |
| 2018-2019 | 0 | 0 | 0 | 45 | 2 | 1 | 4 | 52 | -101 | -49 |
| Average | 0 | -1 | -1 | 59 | 5 | 2 | 3 | 69 | -96 | -27 |









MBR0065 Page 1 of 1 10/23/2019 1:29:24PM